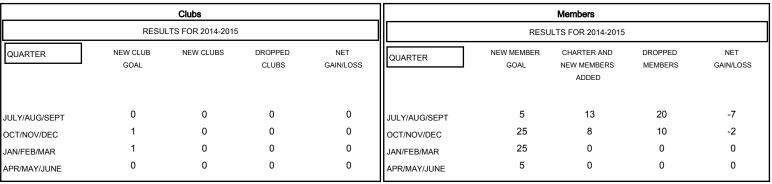


MONTHLY MEMBERSHIP PROGRESS REPORT

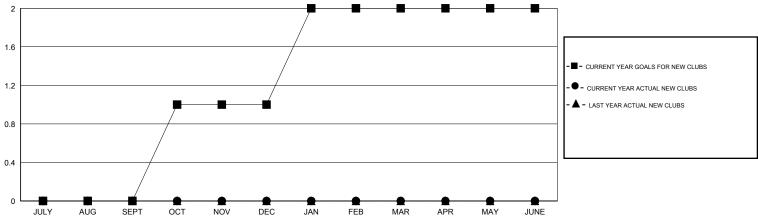
District 11 B1

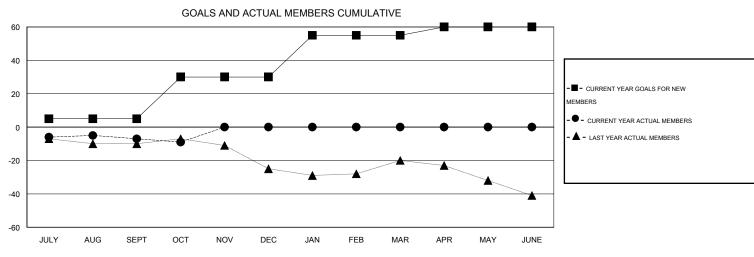
Results as of: 10/31/2014

GMT: THOMAS MATNEY LOCATION MICHIGAN GMT CA 1









DROPPED CLUBS: 0		11 CLUBS OF 41 ADDED 1 OR MORE NEW MEMBERS	GENDER DISTRIBUTION MALE 752 (71.69%)		
DROPPED MEMBERS			FEMALE	297 (28.31%)	
DECEASED	7	CLICK HERE FOR HEALTH ASSESSMENT DATA			404
CLUB CANCELLED	0		FAMILY UNIT MEMBERS		191
OTHER	23		HEAD OF HOUSEHOLD		93
TOTAL	30		NON-HEAD OF HOUSEHOLD		98